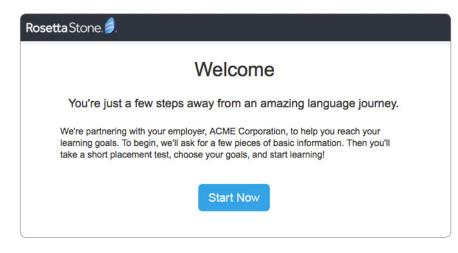
Welcome to Rosetta Stone Catalyst

The Rosetta Stone Catalyst solution has a language proficiency assessment tool that places you in the correct program based on your goals questionnaire and placement test answers. Once you've completed your registration and onboarding, you'll be placed at the appropriate level in Foundations or Fluency Builder.

Set Up Your Profile

1 As a new user, you should have received a welcome email from Rosetta Stone. Click the **"Start Now"** button as seen below.



2 You will now have the option to choose a password, native language, voice type, and time zone. Make sure to agree to the Terms of Use and Privacy Policy by checking the box at the bottom left.

	My native language ⑦		
	Select	•	
New password ⑦	My voice type ③		
Enter new password	Select	•	
Re-enter new password	Time zone ③		
	Select	•	
I agree to the Rosetta Stone Terms of U	Use and Interactive Privacy Poli	icy	
Agree and co	ontinue		





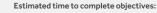
Rosetta Stone Catalyst Questionnaire

Now that you have defined your basic preferences, it's time to determine your language goals through a 5-minute questionnaire.



Your English (American) language goals

In order to help you get the most from Rosetta Stone, we would like to learn more about you and your English (American) language goals.



() 5 minutes

You will now be asked a series of questions about the length of time you have studied your chosen language, how you previously learned that language (if applicable), and the goals you would like to achieve through this learning program. Please answer all questions as honestly as you can.

OBJECTIVES

What is your primary topic of interest?

- O Communicating for general needs (such as dining, shopping, errands, hobbies, entertainment)
- Communicating in business meetings
- Communicating on the phone with individuals and groups
- Communicating with colleagues and partners

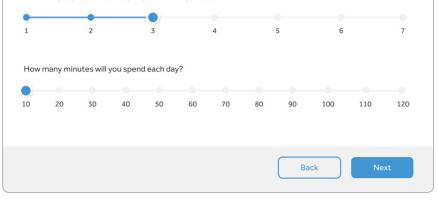
Giving business presentations

Once you have answered all of the questions in this questionnaire, you will have the opportunity to take a self-assessment or a placement test, depending on your language of study. These assessments will place you at the appropriate level in your language program.

OBJECTIVES

Frequent and consistent study is important to making progress towards your learning goals and maintaining your English (American) proficiency.

How many days per week do you plan on using the software?





2

Rosetta Stone Catalyst Placement Test

Once you have taken the questionnaire, it will be time to determine what level within the product best fits your language needs. **See your chosen language below to determine how this will take place:**

English, Spanish, French, or German

If you have chosen to learn English, Spanish, French, or German, you will now take a placement test that will assign you to a level that is best for you. The test should take between 30-45 minutes to complete.

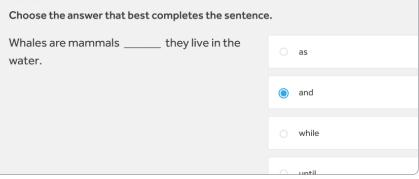


Click **"Start"** to begin.

Your cur	rent language ability in English
	elp you get the most from Rosetta Stone, we would like to learn more about English language skills.
· · · · · · · · · · · · · · · · · · ·	e'll only use your results to place you in the appropriate product and language level to best eet your skills and learning goals.
We	e recommend you sit in a quiet place with headphones to ensure you can hear the audio clearly.
An	y questions you don't answer will be marked as incorrect.
Estimated time	e to complete test:
() 30 -	45 minutes
	Start

2 You will answer multiple choice questions in an untimed environment. Try your best to answer the questions without consulting reference materials.

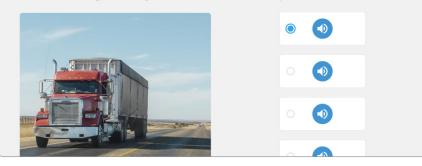
PART 1



3 Be sure to turn your sound up, as some items will require you to listen to a question and/or response.

Part 1

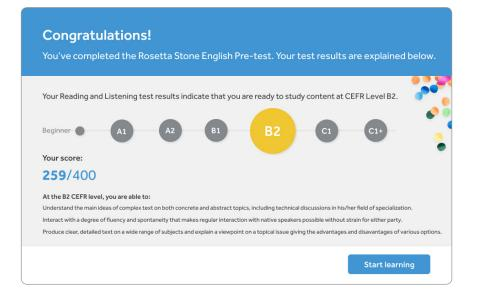
Look at the image carefully. Then choose the best response.





English, Spanish, French, or German (continued)

4 When the test is complete, you will see your score, CEFR level (Common European Framework of Reference), and a description of your general language abilities at that level. To enter your new product, simply click **"Start Learning."**



Note: The CEFR levels are:

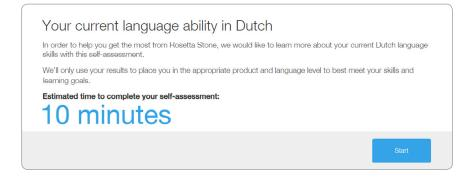
- A1 Low Beginner
- A2 High Beginner
- B1 Intermediate,
- **B2** Higher Intermediate
- C1 Advanced

Chinese, Italian, or Dutch

If you have chosen to learn Chinese, Italian, or Dutch, you will now take part in a self-assessment that will place you in a product and level that is best for you. The assessment should take about 10 minutes to complete.



Click "Start" to begin



2 You will now be asked a series of questions relating to your comfort and skill level with your chosen language. Please answer these questions as accurately as possible.

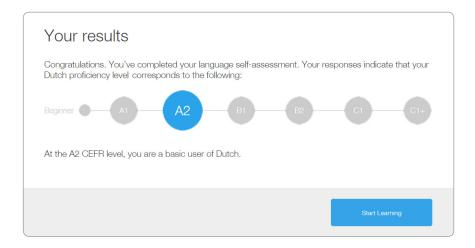
1.	/5
	elect the option that best describes your ability to understand or communicate in Dutch. You should choose ly one option.
W	/hen I hear spoken Dutch, I can understand:
\bigcirc	one- or two-word statements, or less
\bigcirc	basic everyday words and phrases
\bigcirc	main points in short, clear, simple messages
\bigcirc	topics of personal interest when the delivery is relatively slow and clear
	TV name, extended encoch and loctures if the topic is reasonably familiar



Chinese, Italian, or Dutch (continued)



3 When you have completely answered all self-assessment questions, you will be given a CEFR level based on your results. Click "Start Learning."



Additional Languages

If you have chosen to learn a language that is not English, Spanish, French, German, Chinese, Italian, or Dutch, you will automatically be placed into Rosetta Stone Foundations. Simply click on "Foundations" to get started!



Rosetta Stone Catalyst Dashboard

After completing the questionnaire and assessment, you'll see an option to "Choose your Product."

Hello, Olivia! My Goals:	40 min per day	5 days weekly Ec			American) ^{Iguage}	B2 Level	
	• Keep	going! You nee	d to do more a	ctivities to compl	lete your goal.		
My Products	Fluency B	Builder	>	<u>h</u> <u>A</u> <u>m</u>	c our mobile app	p! Send	
My Activity (Hour	·s)			Export Report		4	
	Desktop	Mobile	Tutoring	Total			
This Month	0:00	1:13	0:26	1:39			
All Time	2:57	3:03	1:23	8:46		1/A	

What mobile application should I use?

After you have been placed into a Rosetta Stone program, you will be presented with an option to have the mobile application information for your program sent to your email.





Future Sign In

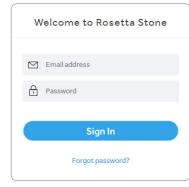
1. Navigate to your organization's launch pad

https://login.rosettastone.com

2. Enter your username and password

3. Click "Sign In"

4. Click on your program to open your account



Best Practices

Don't forget to use a USB headset. This is important while completing lessons and especially while attending Live Tutoring sessions. The correct headset will ensure that you get the best feedback on your speaking skills.

Practice a little bit every day to keep everything you're learning fresh in your mind! We recommend that you practice in the program for 30 minutes, 3-5 times per week.

Schedule practice time on your calendar. This will help you remember to get those 30 minutes in, and ensure that learning with Rosetta Stone becomes a part of your daily routine.

Find a language partner in your organization or in your community. Learn and practice your new vocabulary together.

Immerse yourself in your new language. Look for opportunities to practice your language skills outside of the program. This could be reading news and articles, listening to music, or watching movies in your new language. Full immersion is the key!

System Requirements

In order to get your language learning experience off to a strong start, it is important to ensure that your computer meets the Rosetta Stone[®] system requirements.

You can find system requirements listed on our support portal by clicking the link below:

System Requirements

Having a problem?

Call, click, or chat to get answers to your questions:

support.rosettastone.com instsupport@rosettastone.com 877-223-9848



